

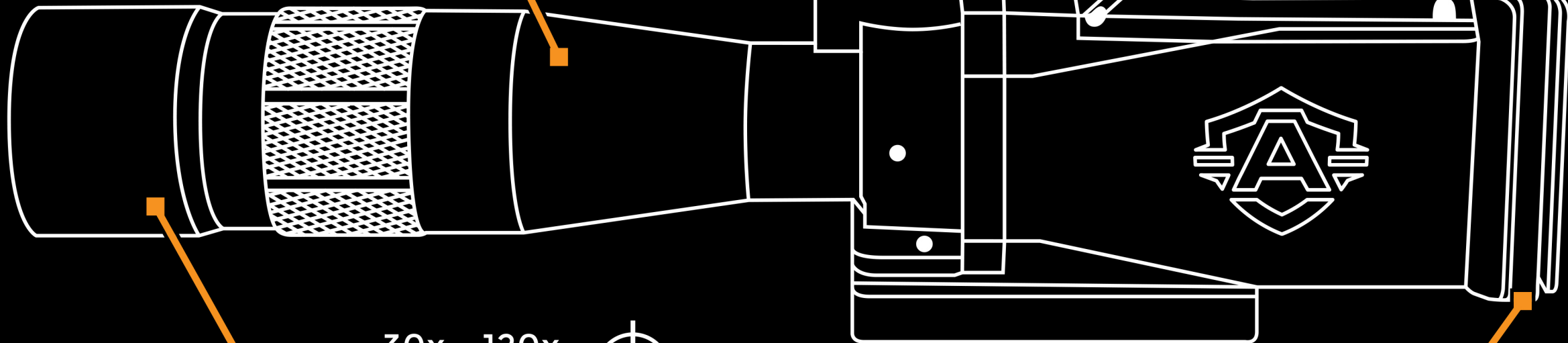
# Quick Start Guide



NIGHT  
VISION



4+ HRS  
BATTERY LIFE



30x - 120x  
MAGNIFY



HD  
VIDEO

# OMNIS



## Quick Start Guide

### Battery

Positive  
Facing out

Negative  
Facing out

**DO NOT FORCE**  
Cap may be damaged if  
forced onto unit

Inside OMNIS

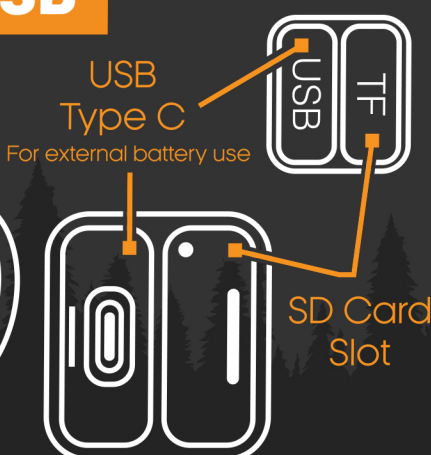
Must line up

Inside Cap

### Focus/ SD and USB



Focus Adjustment



USB  
Type C  
For external battery use

SD Card  
Slot

### Buttons

#### POWER

Hold for  
5 Seconds  
to power on

Hold for  
3 Seconds  
to power off

#### PHOTO/ VIDEO

Single Tap for Photo  
Double Tap For Video

#### Menu

Hold for  
2 Seconds  
to open menu

Spin Wheel to  
navigate menu

### Menu Guide



#### RETICLES

Remove or  
change your  
reticle to your  
liking



#### Library

See your  
photos and  
videos



#### Day/Night

Change your  
infrared  
settings for  
day or night  
observations



#### Sleep Mode

Use Sleep Mode  
to keep your  
OMNIS active  
and save battery  
life



#### Settings

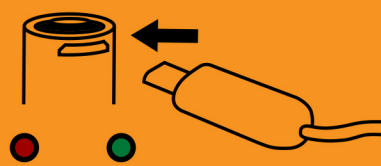
Change your  
settings and  
set your own  
preferences



#### Range Finding Bracket

Use your OMNIS  
to spot your  
distances

**Batteries must be charged  
separately from unit**



CHARGING READY